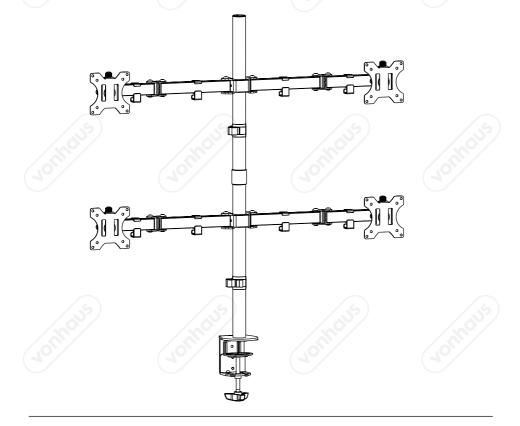
QUAD MONITOR MOUNT

3000113 - Instruction Manual



01 0718

VonHaus

VonHaus.com



WARNING A

PLEASE READ THESE INSTRUCTIONS CAREFULLY, AND KEEP FOR FUTURE REFERENCE

Please read all instructions carefully before use and retain for future reference.

WARNING! Do not exceed the maximum stated load capacity of **8kg/17.6lbs x4.** Installing appliances heavier than recommended may result in damage or serious injury. Suitable for screens up to **32 inches** in size.

CAUTION: To ensure continued safety, check the unit is secure and safe to use at regular intervals (every 3 months) take appropriate action to rectify any unstable or unsafe units. Appropriate safety gear and precautions must be taken when installing this unit.

This unit is not a toy. Children should not be allowed to play with the unit. Children should be supervised at all times around this unit.

This unit contains small parts and components, which pose a choking hazard to children and animals. Keep these parts clear from children and pets.

Ensure the supporting surface will safely support the combined weight of the equipment and all hardware and supporting components before installation. If unsure, contact a qualified contractor for guidance. Do not over tighten the mounting Screws.

This unit is intended for indoor use only.

If you do not understand these

directions, or have any doubts regarding the safety of the installation, please seek advice and guidance from a qualified contractor. Check the contents of the packaging against this manual to ensure there are no missing or defective parts. Never use defective parts. Improper installation may cause damage or serious injury. Install only as instructed within this manual. Any deviation or short-cut may lead to improper installation, incorrect assembly or be considered customer misuse.

SAFETY SYMBOLS:

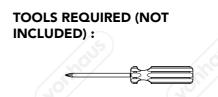
Please follow the following safety and guidance.



WARNING! Pay attention to all safety and guidance

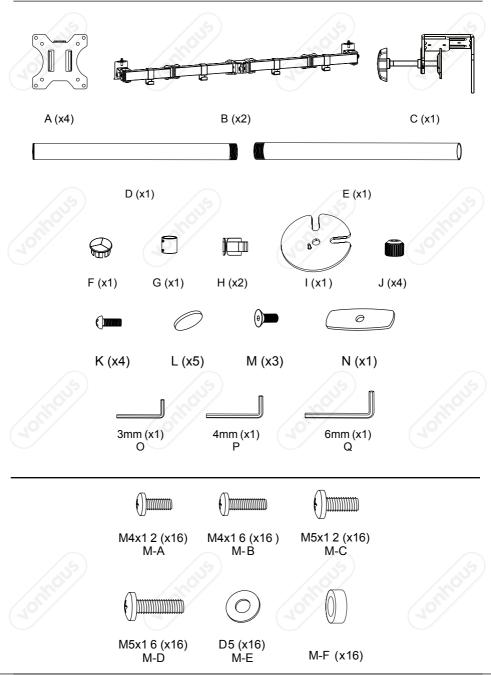


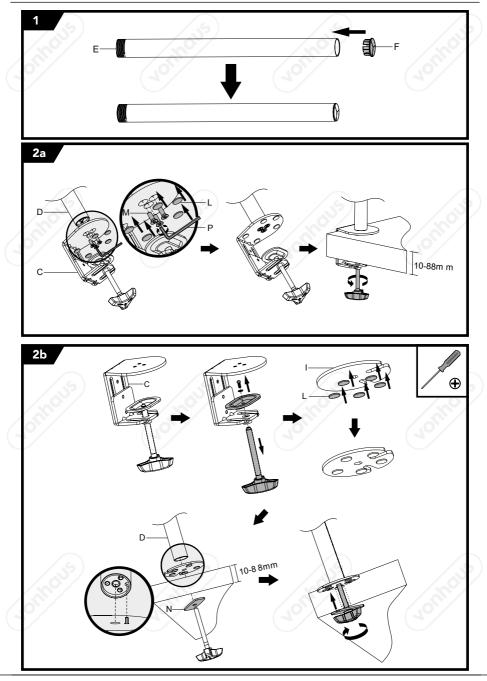
Read manual before use

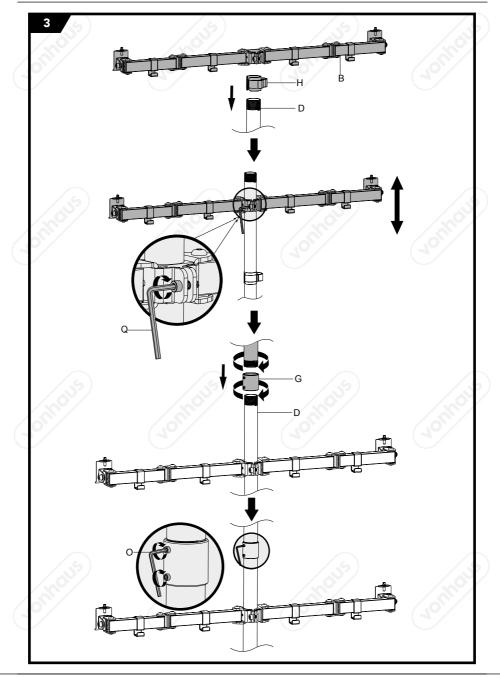


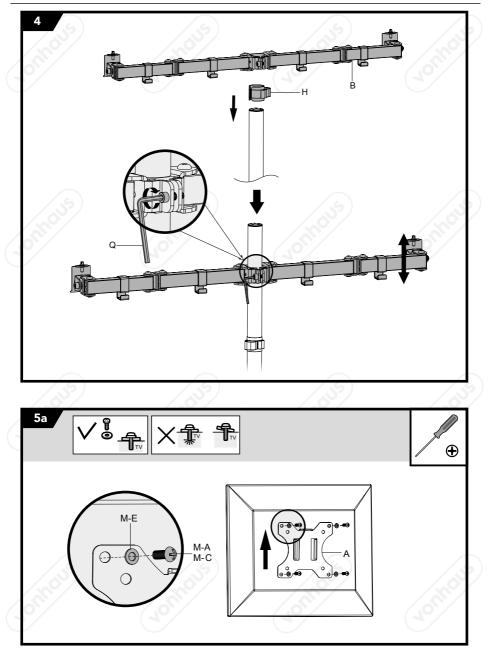
Cross-Head Screwdriver

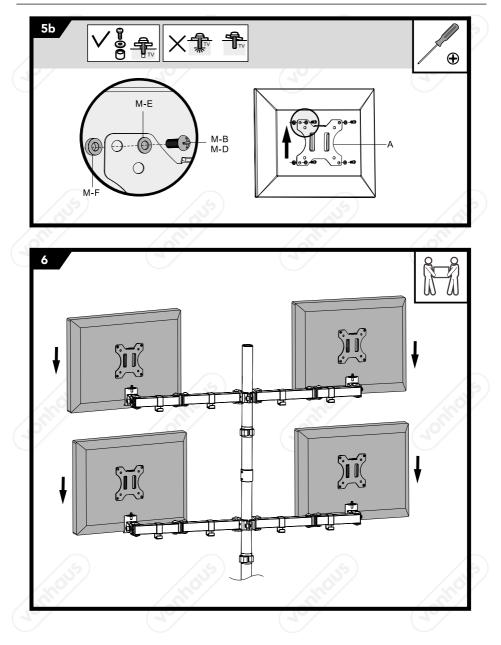
COMPONENTS

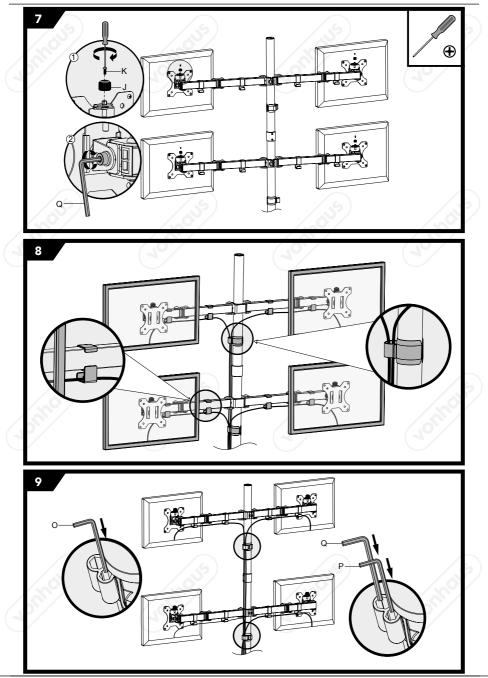


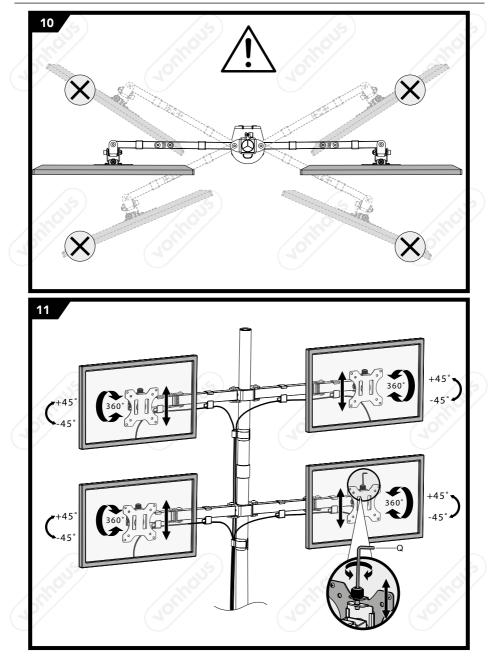












CUSTOMER SERVICES

If, for any reason you are experiencing difficulty using this product, please contact: **hello@domubrands.co.uk**

DISPOSAL INFORMATION

Please recycle where facilities exist. Check with your local authority for recycling advice.

WARRANTY

To register your product and find out if you qualify for a free extended warranty, go to:

www.VonHaus.com/warranty

Please retain a proof of purchase receipt or statement as proof of the purchase date.

The warranty only applies if the product is used solely in the manner indicated in the Warnings page of this manual, and all other instructions have been followed accurately. Any abuse of the product or the manner in which it is used will invalidate the warranty.

Returned goods will not be accepted unless re-packaged in its original packaging and accompanied by a relevant and completed returns form. This does not affect your statutory rights.

No rights are given under this warranty to a person acquiring the unit second-hand or for commercial or communal use.

COPYRIGHT

All material in this instruction manual are copyrighted by DOMU Brands Ltd.

Any unauthorised use may violate worldwide copyright, trademark, and other laws.



Thank you for purchasing the Vertical Double Monitor Mount.

VonHaus is a registered trademark of DOMU Brands Ltd Made in China for DOMU Brands Ltd M24 2RW.

